







petite Vue with toni burt












lesson three



lesson four



pinterest link https://www.pinterest.com.au/pin/531917405980350631/

## **SUPPLIES LIST**

- Assorted watercolour paints (tubes or pans)
- large and medium round watercolour brush
- Black fineline pen, I use Staedtler Pigment Liner size 0.2,
  A selection of 0.1, 0.2 & 0.3 is handy.
  Other brands available are Sakura Pigma Micron and
  Artline Drawing System.
- Black gel pen 1.0mm I use Pentel Hybrid Gel Grip DX
- graphite pencil I use a 1mm mechanical pencil (optional)
- Eraser (optional)
- paper towel
- Watercolour paper or journal I use a travelogue journal with 8×8" pages and a smooth surface you can use any kind or size you prefer however a smooth surface works best (if your paper has a rough surface, turn it over, often the back is smoother and works just as well :).